
E-commerce Clearance



Korea Customs Service

E-commerce Division ICT & Data Planning Division



2. E-commerce Statistics



Global surge in cross-border e-commerce

Rapid growth in global e-commerce market

Continued growth expected over the next 5 years Approximately 75%† increase by 2025 compared to 2020




Continued increase in e-commerce users

In 2023, 25,063 thousand users, a 48%†increase from 16,985 thousand users in 2020


Global e-commerce market



The proportion of e-commerce imports



Number of personal clearance codes issued



2. E-commerce Statistics



Import Declaration Method

Type (2023)	Express cargo				International mail	General cargo			
	Goods List submission	Simplified Import declaration	General Import Declaration	Total	Import Declaration	Simplified Import declaration	General Import Declaration	Total	Total
No. of cases (1,000)	96,929	51	34,463	131,443	3	0	1	1	131,447
Percentage (%)	73.7	-	26.2	99.99	-				100
Value (Million \$)	2,742	20	2,516	5,278	4	0	11	11	5,293
Percentage (%)	51.8	0.4	47.5	99.7	0.1	-	0.2	0.2	100

- [No. of cases]

Goods list clearance for express cargo (73.7%) >Import declaration for express cargo (26.2%)

- [Value]

Goods List clearance for express cargo (51.8%) >Import declaration for express cargo (47.5%)

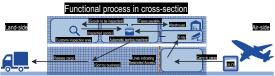
3. Import Clearance Procedures for Express Cargo

Incheon airport express cargo center





Period : 2013 to early 2016 Area : Total ground area of 35,885m⁴ (4 stories for work area, 2 stories for storage) Location : In the cargo terminal of Incheon Airport Intl Airport Project Fund : Total of KRW 6.2 billion



3. Import Clearance Procedures for Express Cargo



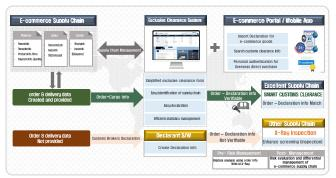
5. Way Forward

E-Commerce Exclusive Clearance System Project



5. Way Forward

E-Commerce Exclusive Clearance System Project Outline





Thank You 감사합니다



For any questions after confernce,

Contact sunnycho@korea.kr k1021021@korea.kr

