

### **Safe Harbour**



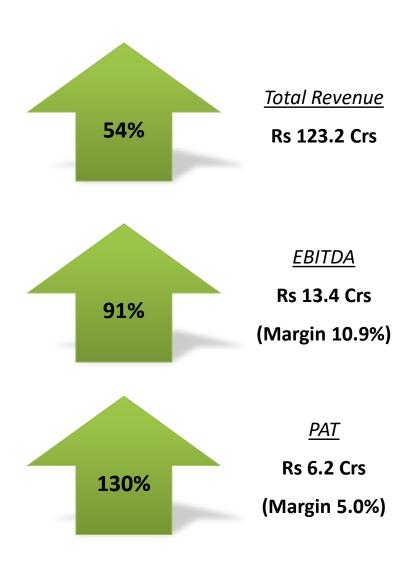
This presentation and the accompanying slides (the "Presentation"), which have been prepared by Talbros Automotive Components Limited (the "Company"), have been prepared solely for information purposes and do not constitute any offer, recommendation or invitation to purchase or subscribe for any securities, and shall not form the basis or be relied on in connection with any contract or binding commitment whatsoever. No offering of securities of the Company will be made except by means of a statutory offering document containing detailed information about the Company.

This Presentation has been prepared by the Company based on information and data which the Company considers reliable, but the Company makes no representation or warranty, express or implied, whatsoever, and no reliance shall be placed on, the truth, accuracy, completeness, fairness and reasonableness of the contents of this Presentation. This Presentation may not be all inclusive and may not contain all of the information that you may consider material. Any liability in respect of the contents of, or any omission from, this Presentation is expressly excluded.

This presentation contains certain forward looking statements concerning the Company's future business prospects and business profitability, which are subject to a number of risks and uncertainties and the actual results could materially differ from those in such forward looking statements. The risks and uncertainties relating to these statements include, but are not limited to, risks and uncertainties regarding fluctuations in earnings, our ability to manage growth, competition (both domestic and international), economic growth in India and abroad, ability to attract and retain highly skilled professionals, time and cost over runs on contracts, our ability to manage our international operations, government policies and actions regulations, interest and other fiscal costs generally prevailing in the economy. The company does not undertake to make any announcement in case any of these forward looking statements become materially incorrect in future or update any forward looking statements made from time to time by or on behalf of the company.

# **Consolidated Q1FY19 Highlights (YoY)**





## **Highest ever Quarterly Revenue**

Commenting on the performance Mr. Anuj Talwar, Jt. Managing Director,
Talbros Automotive Components Limited said:

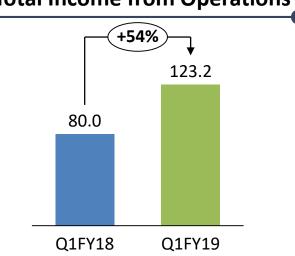
"We continue to deliver consistent performance and are extremely pleased with our growth as well as the buoyancy in the auto sector. We are focused on getting new businesses from both domestic and international OEMs.

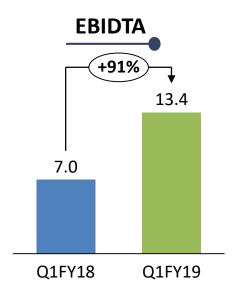
Our strategy to be a hedged auto component player across various segments are reaping benefits. We are confident to deliver consistent performance in the bottom line for the coming quarters"

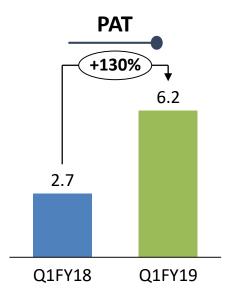
# **Consolidated Q1 FY19 Performance Highlights (YoY)**



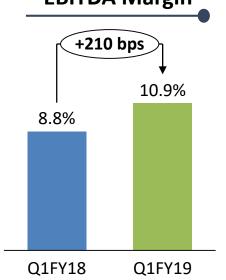


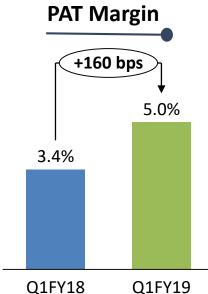






### **EBITDA Margin**



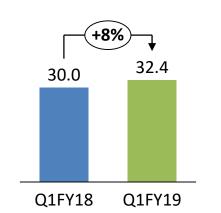


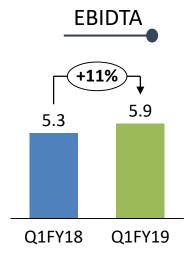
# Q1 FY19 JV's Performance Highlights

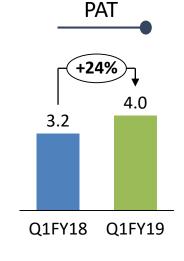


### Nippon Leakless Talbros Pvt Ltd

Total Income from Operations

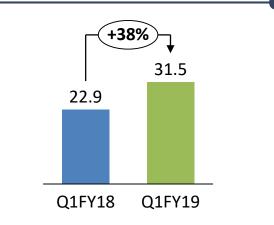


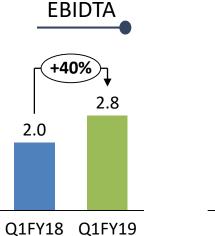


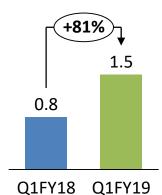


# Magnetti Marelli Talbros Chassis Systems Pvt Ltd

Total Income from Operations





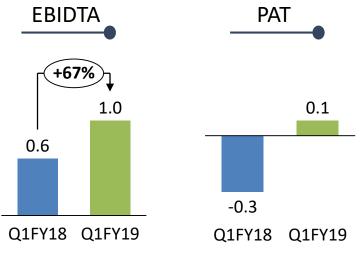


**PAT** 

#### Talbros Marugo Rubber Pvt Ltd

Total Income from Operations





# **Consolidated Profit & Loss Statement**



Particulars (Rs. In crores)	Q1 FY19	Q1 FY18	Y-o-Y	Q4FY18	Q-o-Q
Revenue from Operations (Net of Excise)	123.2	80.0	53.9%	110.2	11.8%
Raw Material	68.8	42.6		62.2	
Gross Profit	54.4	37.4	45.2%	48.0	13.3%
Gross Profit Margin	44.1%	46.8%		43.6%	
Employee Cost	15.1	12.4		13.1	
Other Expenses	25.9	18.0		22.1	
EBITDA	13.4	7.0	91.3%	12.8	4.6%
EBITDA Margin	10.9%	8.8%		11.6%	
Other Income	0.9	1.5		2.1	
Depreciation	3.9	3.3		4.1	
EBIT	10.4	5.1	102.3%	10.8	-4.4%
EBIT Margin	8.4%	6.4%		9.8%	
Finance Cost	3.8	3.4		3.5	
Exceptional Items	-	-		-	
Share in profit of Joint Ventures	2.1	1.6		1.7	
Profit before Tax	8.6	3.3	160.1%	9.0	-3.8%
PBT Margin	7.0%	4.2%		8.2%	
Tax	2.4	0.6		1.4	
PAT	6.2	2.7	127.5%	7.6	-17.8%
PAT Margin %	5.0%	3.4%		6.9%	

As per Ind AS 6

# Heat shields: Receives an Order from a large European OEM





- We are amongst a few companies in India manufacturing Heat Shields with the help of our technology partners, SANWA Packaging, Japan
- The order from an European OEM is a testimony of our product development capability and reliability of our products
- This order is just the beginning and we along with our technology partners have been marketing the product to other OEM's, which shall reap benefits in the coming time

# Hedging our portfolio further, we have received an order:

Customer: European OEM

Product : Heat Shields

Estimated Revenues: \$1 million

Execution Time: By end of FY19

# **Business Confirmations & Strategy**



#### Gaskets

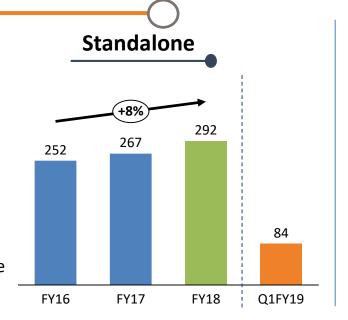
#### **New Orders:**

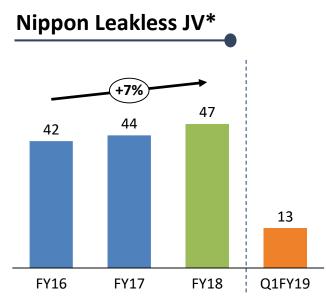
- Cummins USA & UK
- Zetor Tractors Czech Republic
- A Non- Automotive conglomerate in Austria

#### Strategic Initiatives:

#### Gaskets:

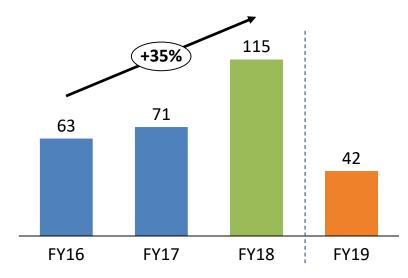
- Installation of Post Coating Line, to rationalize raw material costs
- Strategic Raw material sourcing agreement with Interface Performance materials, USA to bring savings in operational costs, reduction in raw material inventory and working capital investments





### Forgings Segment

- Started supplies for the order received from an European OEM
- Moving towards heavier forged parts, with an estimated Revenues of Rs. 35 Crores per annum
- Recently won an order from an Auto Maker, with Estimated Revenues of Rs. 12 Crores per annum
- Currently, this segment is gaining momentum in both Domestic and overseas market



# **Business Confirmations & Strategy**

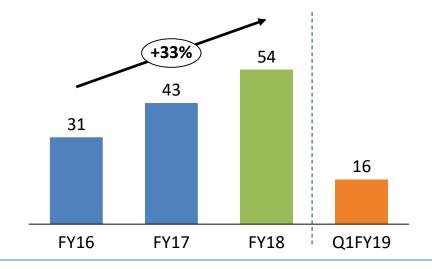


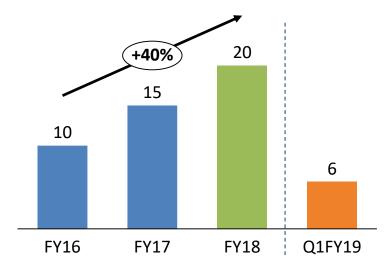
#### Magnetti Marelli Talbros Chassis Systems Pvt Ltd (MMT)\*

- Order from Maruti Suzuki to supply Control Arm Assemblies for Front Suspension, with an Estimated Revenues of Rs. 24 crores per annum
- Started Supplies for the order received from an European OEM
- Commenced Supplies for RE60 Bajaj

# Talbros Marugo Rubber Pvt Ltd (TMR)\*

- Hoses division has witnessed improved volumes during the year from Maruti Suzuki
- To start supplying Hoses to Marugo Rubber, Japan





# **Leadership Team driving Growth & Profitability**





**Joint Managing Director** 

#### **Anuj Talwar**

Is a Bachelor in Business Administration from college of William & Mary, Virgina, USA and Master of Business Administration from Boston University Graduate School of Management. He has been associated with the Company since 2008. He has over 10 years of rich experience in the Corporate Finance, Credit analysis ,Auto Industry and M&A.



#### Navin Juneja

Is a B.Sc. (Mathematics) and Chartered Accountant (FCA). He is working as Finance Head of Talbros Group as its Group CFO. He also advises various companies on financial management and corporate planning. He has more than 30 years of rich experience in Finance, Accounting and Strategic Planning.

## Vision 2020



# Consolidated FY2018

Consolidated FY2020

Revenue

Rs.399 Crores

Rs. 525 – 575 Crores

EBITDA Margin

As per Ind AS\*

12.0%

12% - 13 %

Adjusted PAT^

Rs.21 Crores

Rs. 32 – 35 Crores

ROCE

13.1%

15%+

- Favorable macro economic conditions likely to lead to sustainable uptick in demand
- Continue to be Market Leaders in Gaskets division
- Healthy Order Book for Forgings division
- Magnetti Marelli JV, continue to scale up the business and improve the profitability further
- Turn around in Hoses business
- Incremental growth to be supported without any major addition of debt

<sup>\*</sup> Ind AS excludes TACL's proportionate share of Revenue in our JVS



One of the
Most Hedged
Auto
Component
Players



Over 6 Decades of experience in Auto Component manufacturing



Diversified Auto Component player with presence across Two Wheelers, Passenger, Commercial Vehicles and Farm Equipment's



Wide client base, ~40% revenue from top 5 clients



Businesses across **OEMs**, **Exports** and **After Market** 



Four International Technology Tie-ups including 3 JVs for Best in Class Products



Diversified Portfolio - Gaskets, Forgings, Suspension Systems, Anti-vibration Products & Hoses

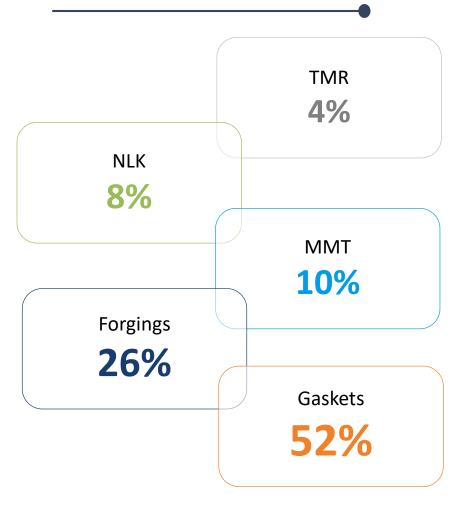


Consistent *Dividend Pay-out over 50 years* 

# **Diversified Portfolio**







### Segments

- 2 Wheelers
- 3Wheelers
- Passenger Vehicles
- Commercial Vehicles
- Agri / Off-Loaders

and Industrial

## Product Portfolio

- Gaskets
- Heat Shields
- Forgings
- Chassis Systems
- Anti vibration
- Hoses

### Market Exposure

- OEMs
- After Market
- Exports
- Others



# **Growth Strategy**

# **Strong Global Partnerships - Joint Ventures**



#### **Joint Ventures**

# NLK 日本リークレス工業株式会社 NIPPON LEAKLESS CORPORATION

Nippon Leakless Talbros Pvt Ltd (NLK)



Magnetti Marelli Talbros Chassis Systems Pvt Ltd (MMT)



Talbros Marugo Rubber Pvt Ltd (TMR)

#### About the JV

- Nippon Leakless Corporation (Japan) One of the largest global manufacturers of gaskets and a major Supplier for Honda
- Established in 2005 with 40% Talbros Share
- 100% Sales to OEMs to Honda and Hero
- Magneti Marelli S.p.a (Milano) A Fiat group company with annual revenue of over € 6 Bn
- 50:50 partnership commenced production in April 2012
- 100% Sales to OEMs
- Significant share of Control Arms business from Maruti Suzuki and Tata
- Marugo Rubber Industries Ltd (Japan) Global leader in supply of Anti-Vibration Product and Hoses
- 50:50 partnership commenced production in February 2013
- 100% Sales to OEMs predominantly Maruti Suzuki

#### Products

#### ucts Customers

Gaskets

- Hero Motor Corp
- HMSI
- India Yamaha
- Honda Car India
- Maruti Suzuki
- Honda Siel Power Products

- Control Arms
- Front Axle
- Rear Axle

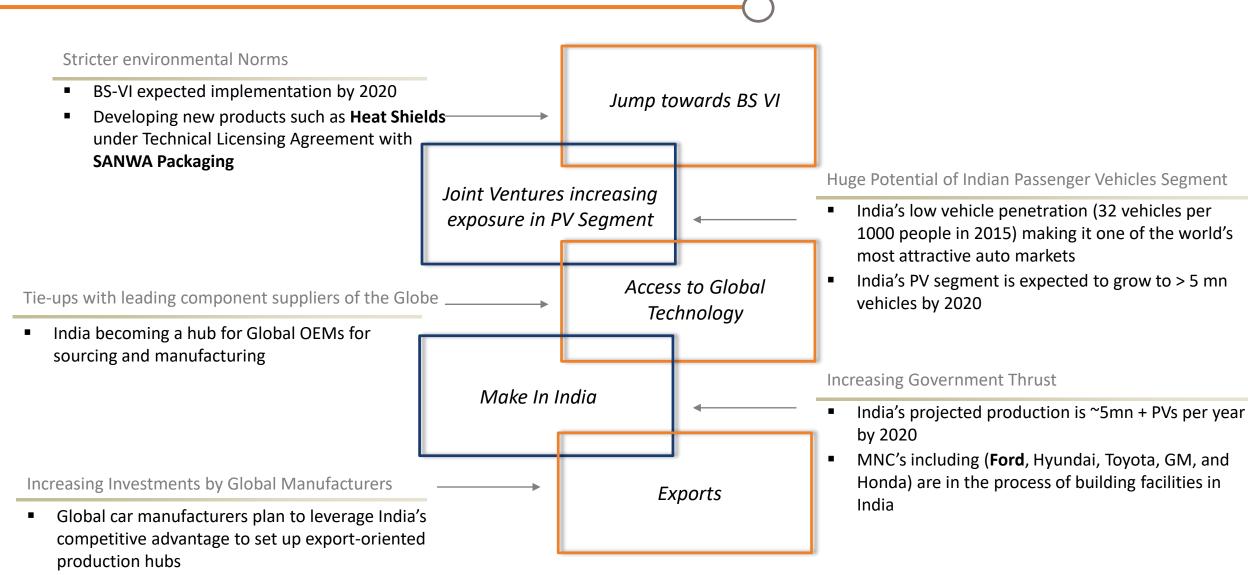
- Bajaj Auto
- Mahindra & Mahindra
- Maruti Suzuki India
- Tata Motors
- Significant share of Control Arms business from Maruti

- Engine Mounts
- Strut Mounts
- Mufflers & Hangers
- Suspension Bushes
- Rubber Bushes
- Hoses

- Maruti Suzuki
  - QH Talbros
- Endurance Technologies
- Rane (Madras) Ltd
- Escort India
- TATA

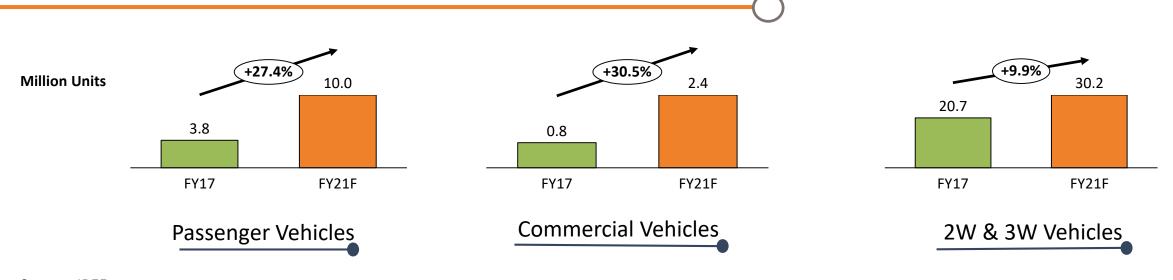
# **Strong Tailwinds...**





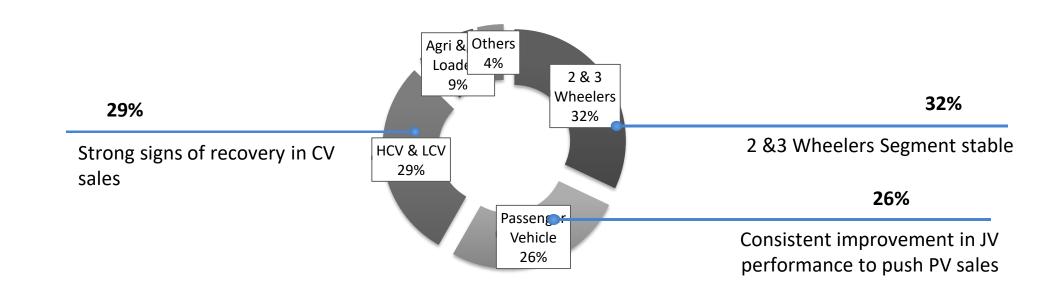
# **The Automotive Opportunities**





Source: IBEF

## TACL: Domestic Sales Break up Q1FY19





# Business Overview

# **Key Milestones**



Payen Talbros incorporated in collaboration with Coopers Payen UK Technical Agreement with **Nippon Leakless**, Japan to manufacture **Non-Asbestos Gaskets** 

•2008 - Technical Agreement with **SANWA**, Japan

• 2009 – Technical Agreement with **Interface**, Germany

JV with **Marugo Rubber**, Japan for Anti-Vibration and Hoses



- 1979 Renamed as TalbrosAutomotive ComponentsLtd
- 1980 Maiden **IPO**
- 1985 Transfer of technology from Payen International UK

- JV with Nippon
   Leakless Corporation,
   Japan for Automotive
   Gaskets
- Diversification into Forging business commenced

JV with **Magneti Marelli**, Italy for
Suspension
components

# **Board of Directors**





Mr. Naresh Talwar
Chairman



Mr. Umesh Talwar
Vice Chairman & MD



Mr. Varun Talwar

Joint Managing Director



Mr. Anuj Talwar

Joint Managing Director



Mr. Navin Juneja

Director



Mr. Vidur Talwar

Non Executive Director



Mr. Rajeev Swahney
Independent Director



Mr. V Mohan
Independent Director



Mr. Amit Burman
Independent Director



Mr. R R Vederah
Independent Director



Mrs. Priyanka Gulati Independent Director



Mr Anil Kumar Mehra
Independent Director

# **Executive Management**



#### Mr. Manish Khanna

#### **Chief Financial Officer**

A Qualified CA and MBA, he has over 17 years of experience with LeeBoy India Constructions, Doosan Infracore, Escorts Construction Equipment and Amforge Industries

#### Mr. Suresh Sharma

#### **Vice President Operations – Gaskets Division**

He is an engineer and MBA (Operations). He has over 25 years of experience in the Auto Components sector and has worked with Munjal Showa, Endurance, JBM Auto and Omax Auto

#### Mr. Noriyuki Deguchi

#### Managing Director - Nippon Leakless Talbros Pvt. Ltd

He holds BE degree and has experience of 25 years working in the Gasket Industry. He has been associated with Nippon Leakless for over a decade

#### Mrs. Seema Narang

#### **Company Secretary**

She has over 22 years of experience in the secretarial department and has worked with Whirlpool of India and Aksh Optifibre Ltd

#### Mr. Rajiv Mittal

#### **President – Forging Division**

Has been associated with QH talbros for past 10 years and has been a part of the CFT team at QH Talbros

#### Mr. Ashish Gupta

#### CEO - Magneti Marelli Talbros Pvt. Ltd

He holds a BE degree and has over 24 years of experience with manufacturing companies in India, Europe & CIS

#### Mr. Toshiya Morimoto

#### Managing Director - Talbros Marugo Rubber Pvt. Ltd

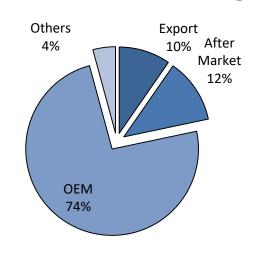
He is an Engineer and has an experience of over 37 years and has worked with Sanyo Electic Co. Limited

#### **Standalone Business - Gaskets**

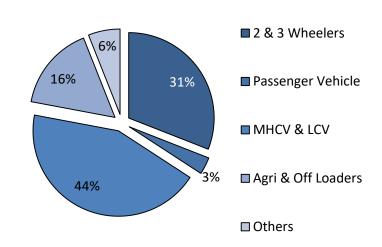


- In House tool design and manufacturing
- ~40% Market share in Gaskets 3x the nearest competitor
- Market Leader in Two Wheeler, Agri &
   Off Loaders, HCV & LCV segment
- Tier I OE supplier for 12 of our customers
- Single Source Supplier for 5 of our customers
- 100% Asbestos Free player
- Export orders from Cummins, Daimler,Volvo and Harley Davidson
- Introduced dedicated Heat Shield line:
   critical for heat, sound and vibration
   insulation
- Revenue for Q1FY19 stood at Rs 82.5 Cr

#### Q1FY19 Revenue Rs 82.5 Crores



#### Q1FY19 OEM Breakup



**Products - Various Types and Shapes** 

Multi Layer Steel

**Exhaust Manifold** 

Heat Shield

**Rubber Molded** 

**Cylinder Head** 

ad Edge Molded









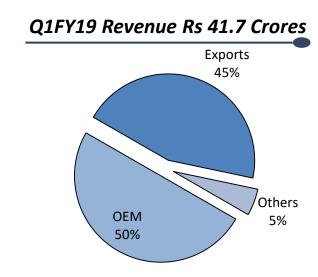




# **Standalone Business - Forgings**



- One stop solution for Hot Forging (750 to 1,600 Ton Press)
- In-House tool design and manufacturing
- Strong presence in Overseas Market &
   Supplier to top Tier I companies
- One Stop Solution for Die Design,
   Machine parts and Heat treatment
   (Normalizing and Carbohydrizing)
- Revenue for Q1FY19 stood at Rs 41.7 Cr



#### **Products - Various Types and Shapes**

King Pins



**Gear Blanks** 

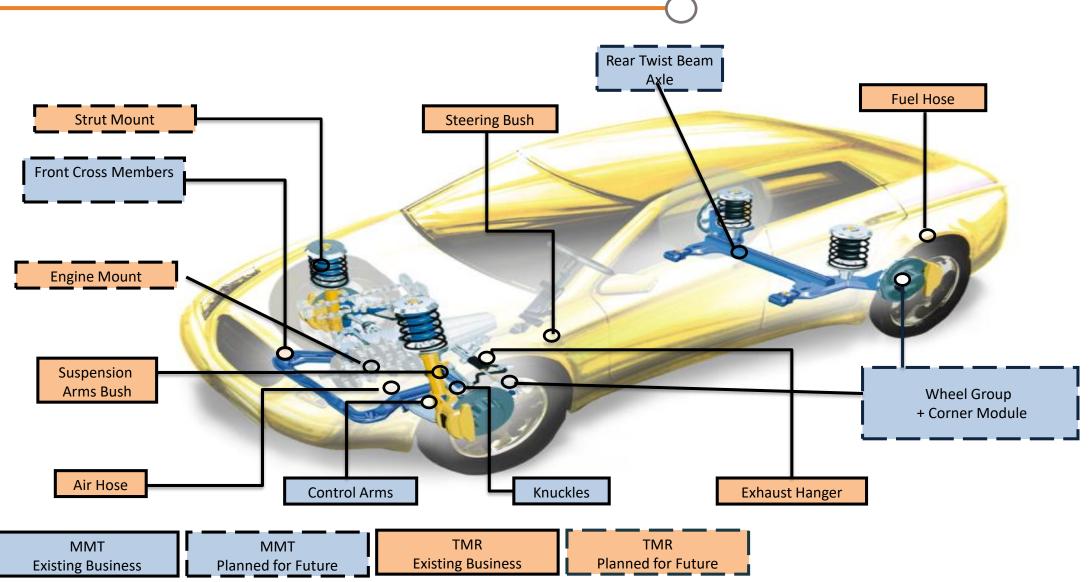


**Housing and Yoke Shafts** 



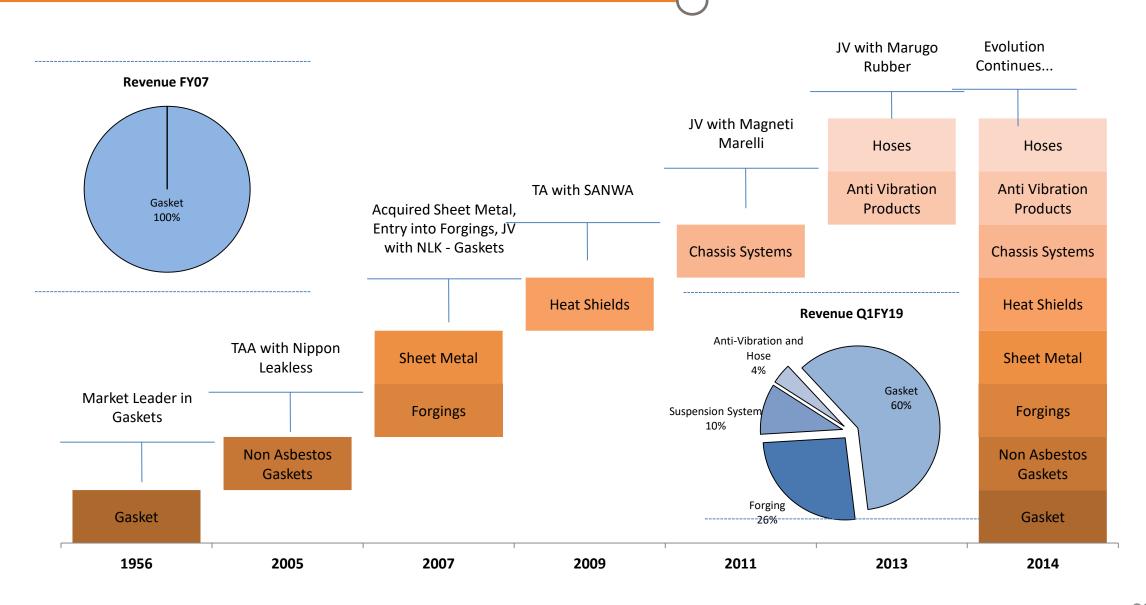
# **Scope of Joint Ventures**





# **Evolving Product Portfolio**
































































































# **Manufacturing Facilities**





#### <u>Gasket</u>

Faridabad, Haryana (2 plants & R&D Centre) Pune, Maharashtra & Sitarganj, Uttarakhand



Forging

Bawal – Haryana



<u>Talbros Marugo Rubber</u> Manesar – Gurgaon



**Nippon Leakless** 

Bawal – Haryana Haridwar – Uttarakhand



Magneti Marelli Talbros Faridabad - Haryana



# Financial Highlights

# **Consolidated Profit & Loss Statement**



Particulars	FY18	FY17	Y-o-Y
Revenue (Net of Excise)	393.0	324.9	21.0%
Raw Material	221.7	180.6	
Employee Cost	51.4	46.8	
Other Expenses	79.1	66	
EBITDA	40.8	31.5	29.5%
EBITDA Margin	10.4%	9.7%	
Other Income	6.3	6.4	
Depreciation	14.2	12.3	
EBIT	32.9	25.6	28.5%
EBIT Margins	8.4%	7.9%	
Finance Cost	13.9	15.9	
Profit before share of profit/loss from JVs	19.0	9.7	
Share of Profit from JVs	6.9	4.7	
Profit before Tax before Exceptional Items	25.9	14.4	79.9%
Тах	5.2	2.1	
Adjusted PAT	20.7	12.3	68.3%
Adjusted PAT Margin %	5.3%	3.8%	
Exceptional Items	2.2	0.0	
Reported PAT	22.9	12.3	86.2%
Other Comprehensive Income for owners of the Company	3.3	6.6	
Total Comprehensive Income for Owners of the Co	26.2	18.9	38.6%

Rs. Crores As per Ind AS 29

# **Consolidated Balance Sheet**



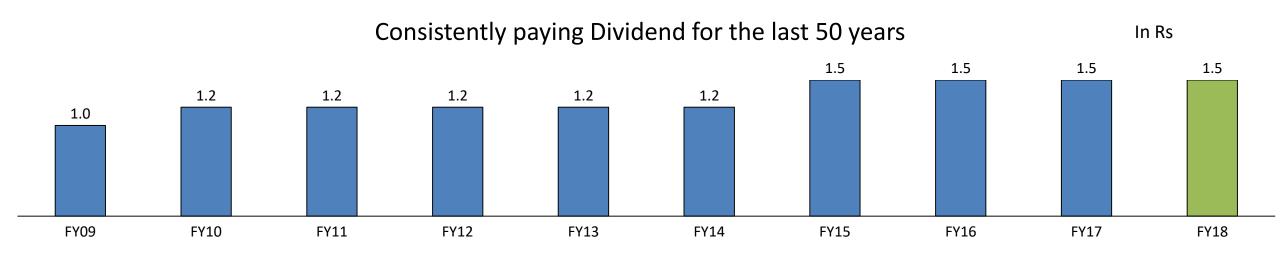
ASSETS	Mar-18	Mar-17	
Non-current assets			
Property, plant and equipment	124.3	115.2	
Capital work-in-progress	2.4	1.1	
Other intangible assets	0.7	0.5	
Intangible Assets Under Development	0.6	0.6	
Investments accounted for using the equity method	36	31.2	
Investment Property	3	3.1	
Financial assets			
Investments	27.2	22.5	
Loans	1.2	1.1	
Trade Receivables			
Other financial assets	0.5	0.6	
Other Tax assets (net)	0.3	0.2	
Other non-current assets	1.2	1.3	
Sub-total - Non-Current Assets	197.4	177.5	
Current assets			
Inventories	109.2	98.8	
Financial assets			
Investments			
Trade receivables	124.2	89.7	
Cash and cash equivalents	3.2	3.5	
Bank balances other than Cash and Cash equivalents	4.6	3	
Loans	5.7	6.7	
Other financial assets	1.4	0.5	
Other current assets	19.2	13.7	
Sub-total - Current Assets	267.6	215.8	
Assets Classified as held for Sale	-	-	
TOTAL - ASSETS	465	393.3	

EQUITY AND LIABILITIES	Mar-18	Mar-17	
Equity			
Equity Share capital	12.3	12.3	
Non Controlling Interest			
Other equity	167.1	143.1	
Sub-total - Shareholders' funds	179.4	155.5	
LIABILITIES			
Non-current liabilities			
Financial liabilities			
Borrowings	15.5	16.6	
Other financial liabilities	0.2	0.1	
Provisions	3.2	3	
Deferred tax liabilities (net)	4.2	2.7	
Other non-current liabilities	0	0.1	
Sub-total - Non-current liabilities	23.2	22.5	
Current liabilities			
Financial liabilities			
Borrowings	101.8	96.7	
Trade payables	137.2	93.1	
Other financial liabilities	17.4	19.1	
Other current liabilities	4.7	5.5	
Provisions	1.3	0.9	
Current tax liabilities (net)			
Sub-total - Current liabilities	262.4	215.3	
TOTAL - EQUITY AND LIABILITIES	465	393.3	

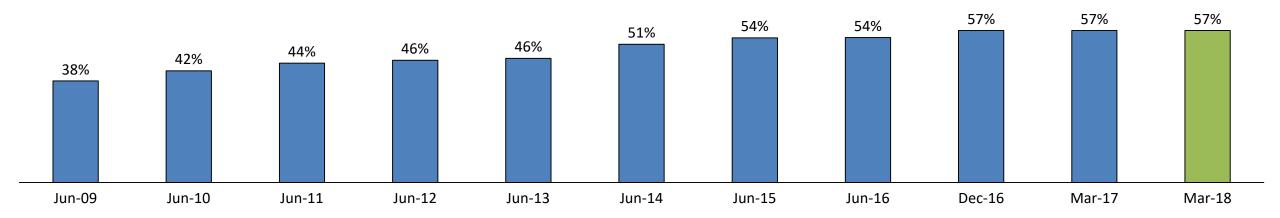
Rs. Crores As per Ind AS 30

# **Equity**











# For further information, please contact:

Company: Investor Relations Advisors:

Talbros Automotive Components Ltd. Strategic Growth Advisors Pvt. Ltd.

CIN: L29199HR1956PLC033107 CIN: U74140MH2010PTC204285

Mr. Navin Juneja – Director & Group CFO Mr. Rahul Agarwal / Ms. Nirali Shah

Email: <a href="mailto:navinjuneja@qhtalbros.com">navinjuneja@qhtalbros.com</a>
<a href="mailto:rahul.agarwal@sgapl.net">rahul.agarwal@sgapl.net</a> / <a href="mailto:nirali.shah@sgapl.net">nirali.shah@sgapl.net</a> / <a href="mailto:nir

Tel: 9821438864 / 97736 17347

<u>www.talbros.com</u> <u>www.sgapl.net</u>